

SL10 Vehicle Restraint

Product Specifications

DESIGN HIGHLIGHTS

- Non-impact design & operation
- Patented dual locking positions at 7" & 11" from face of 4" bumper
- Horizontal hooking range 0 11" from face of 4" bumper
- Low-profile stores at 9" off grade
- · Hot dip galvanized finish

AVAILABLE OPTIONS

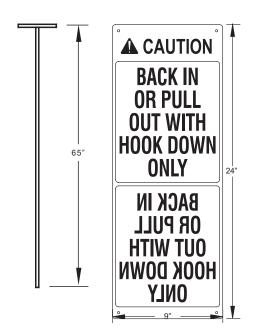
- Compatible with NHTSA regulation rear impact guards
- Standard wall mount configuration
- Manual control bar with mounting bracket

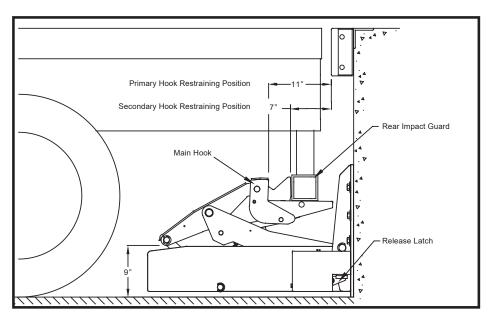
☐ Ground mount
☐ Stand-off bracket projection
☐ Embed mounting plate (new construction)
□ Pit floor mounting bracket
□ Back plate cut-down (wall or ground mount)
□ Other
PROJECT INFORMATION
JOB NAME
ADDRESS
GENERAL CONTRACTOR
DISTRIBUTOR
MODELQUANTITY
CERTIFIED FOR CONSTRUCTION
BY
COMPANY
ADDRESS
DATE

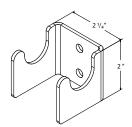


4Front Engineered Solutions reserves the right to change specifications and designs without notice and without incurring obligations.

- 1. **General:** SL10 upward biased, mechanically actuated restraint featuring patented dual locking positions. Includes locking unit, caution sign, control bar and control bar mounting bracket. Unit conforms to OSHA standards.
- 2. **Construction:** Mainframe structure to be stationary mounted, side and rear members to be ½" welded steel plate with hot dip galvanized finish. Unit to have a resistance to pull-out of 32,000 lbs. and feature high strength self-lubricating bushings to ensure maximum life and minimal maintenance.
- 3. **Operation:** After the vehicle backs up against the dock bumpers, the operator easily positions a control bar between the rear of the vehicle and the dock face to activate the release latch and engage the restraint. Dual gas springs raise the locking unit, engaging the rear impact guard. The restraint maintains positive contact with the rear impact guard as the vehicle moves vertically during loading and unloading operations. Dual locking positions minimize the vehicle's horizontal movement. To release the restraint, the operator applies a downward force on the restraint with the control bar until the storage latch is engaged. If the restraint cannot engage the vehicle, the operator must chock the vehicle wheels. When stored, the restraint incorporates an integral cover to protect the activation mechanism from damage and minimize the collection of debris.
- 4. **Hooking Range:** The restraint will engage a rear impact guard positioned up to 11" horizontally from the face of a 4" bumper and is compatible with NHTSA regulation rear impact guards. Dual locking positions limit vehicle movement and engage rear impact guard at 7" and 11" from 4" bumper.
- 5. **Communications:** Communication system consists of an interior-mounted sign with operating instructions for the operator and an exterior-mounted caution sign (9"W x 24"H) with standard and reversed lettering for the vehicle driver.
- 6. **Installation:** Requires mounting of restraint, caution sign and control bar mounting bracket in strict accordance with Serco installation instructions. Installation is recommended to be performed only by authorized Serco Distributors. Installation is not included unless specifically contracted with Serco Distributor.
- 7. **Limited Warranty:** Serco warrants all components to be free of defects in material and workmanship, under normal use, for a 1-year base period from date of shipment in accordance with Serco's Standard Warranty Policy. The "Base Warranty Period" will begin on the completion of installation or the sixtieth (60th) day after shipment, whichever is earlier.









Serco

1612 Hutton Drive, Suite 140 Carrollton, TX 75006 800.933.4834 www.sercodockproducts.com

4Front Engineered Solutions reserves the right to change specifications and designs without notice and without incurring obligations. 4Front Engineered Solutions products may be the subject of one or more U.S. and/or foreign, issued and/or pending, design and/or utility patents. Serco as word and logo are registered trademarks belonging to ASSA ABLOY Entrance Systems AB or other companies controlled by the same organization. All rights reserved.